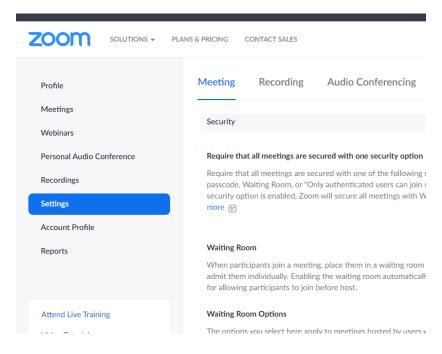
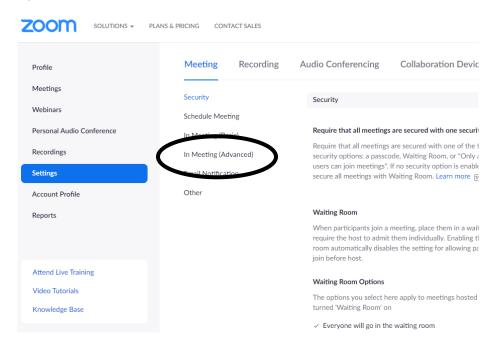
## **Zoom Captioning**

## Open your Zoom settings

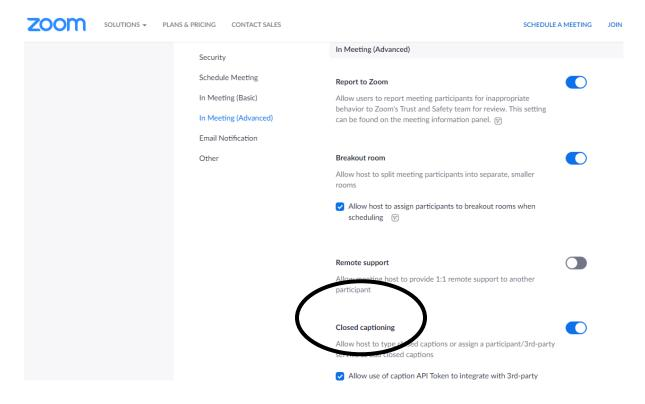


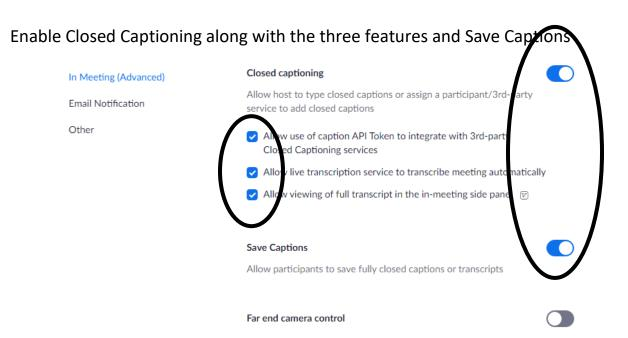
## Go to the Advanced Settings section

(If you don't see Advanced, either make the window full-screen or scroll towards the bottom.)



## Scroll down to Closed Captioning





Zoom will automatically save the changes.

During Zoom meetings, Enable Auto-Transcription in the toolbar. This allows each participant to choose whether or not they want to see the captions. Zoom will automatically create captions when you record.

